

SFP-10G-TC30-MC

10GBase-T Copper SFP+ Transceiver

Features

- Up to 10Gb/s bi-directional data links
- Hot-pluggable SFP+ footprint
- Fully metallic enclosure for low EMI
- Low power dissipation
- Compact RJ-45 connector assembly
- Access to physical layer IC via 2-wire serial bus
- Supports Links up to 30m using Cat 6a/7 Cable
- RoHS Compliant
- Operating case temperature: 0^oC to 70^oC
- Marvel 1130 chips

Applications

- 10 Gigabit Ethernet over Cat 6a/7 cable
- 5 GBASE-T over Cat 5e cable
- 2.5 GBASE-T over Cat 5e cable
- 1.25 Gigabit Ethernet over Cat 5e cable
- 100M Ethernet over Cat 5e cable

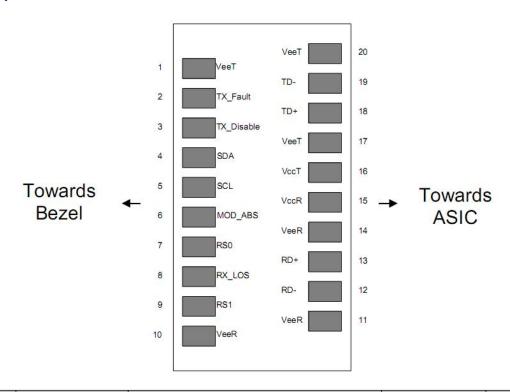
Description

SFP-10G-TC30-MC Copper Small Form Pluggable (SFP) transceivers are high performance, cost effective module compliant with the 10G Ethernet and 10GBASE-T standards as specified in IEEE 802.3az, which supporting 10Gbps data- rate up to 30 meters reach over unshielded twisted-pair category 6a/7 cables. The module provides standard serial ID information compliant with SFP+ MSA, which can be accessed with address of A0h via the 2wire serial EEPROM protocol.





Pin Descriptions



Pin	Signal Name	Description	Plug Seq.	Notes
1	V _{EET}	Transmitter Ground	1	
2	TX FAULT	Transmitter Fault Indication	3	Not supported
3	TX DISABLE	Transmitter Disable	3	
4	SDA	SDA Serial Data Signal	3	
5	SCL	SCL Serial Clock Signal	3	
6	MOD_ABS	Module Absent. Grounded within the module	3	
7	RS0	Not Connected	3	
8	LOS	Loss of Signal	3	
9	RS1	Not Connected	3	
10	V _{EER}	Receiver ground	1	
11	V _{EER}	Receiver ground	1	
12	RD-	Inv. Received Data Out	3	
13	RD+	Received Data Out	3	
14	V _{EER}	Receiver ground	1	
15	V _{CCR}	Receiver Power Supply	2	
16	Vсст	Transmitter Power Supply	2	



17	V _{EET}	Transmitter Ground	1	
18	TD+	Transmit Data In	3	
19	TD-	Inv. Transmit Data In	3	
20	V _{EET}	Transmitter Ground	1	

+3.3V Volt Electrical Power Interface

The SFP-10G-TC30-MC has an input voltage range of +3.3V +/- 5%.

Table 1. +3.3V Volt electrical power interface

+3.3V volt Electrical Power Interface								
Parameter Symbol Min Typ Max Units Notes/Conditions								
Supply Current	Is			750	mA	2.5W max power over full range of voltage and temperature. See caution note below		
Input Voltage	Vcc	3.13	3.3	3.47	V	Referenced to GND		
Maximum Voltage	Vmax			4	V			
Surge Current	Isurge			30	mA	Hot plug above steady state current.		

General Specifications

Table 2- General specifications

Table 2 Collection Cocompations								
General								
Parameter Symbol Min Typ Max Units Notes/Conditions						Notes/Conditions		
Data Rate	BR		10.3		Gb/sec	IEEE 802.3 compatible.		
Cable Length	L			30	m	Category 6a/7 UTP. BER <10-12		

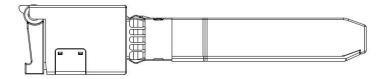
Environmental Specifications

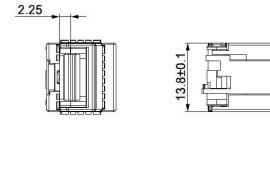
Table 3- Environmental specifications

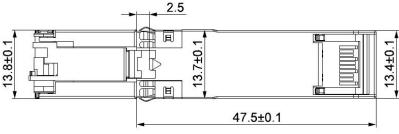
Environmental Specifications							
Parameter Symbol Min Typ Max Units Notes/Conditions							
Operating Temperature	Тор	0		70	°C	Case temperature	
Storage Temperature	Tsto	-40		85	°C	Ambient temperature	

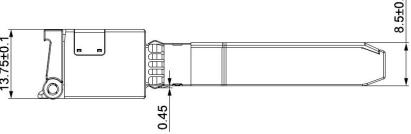


Mechanical Specifications









Ordering information

Table 5- Ordering information

Part Number Tx_DIS		Link Indicator on Rx_LOS Pin	Temp.
SFP-10G-TC30-MC	Yes	Yes	0~70°C

Ascent Optics reserves the right to make changes to the product(s) or information contained herein without notice. No liability is assumed as a result of their use or application. No rights under any patent accompany the sale of any such product(s) or information. Published by Ascent Optics Co., Ltd. Copyright © Ascent Optics All Rights Reserved.

E-mail: sales@ascentoptics.com Web: http://www.ascentoptics.com

